

VBC Balanced Cantilever Equipment and VIL Incremental Launching Facility

VARIOKIT systems for construction of large bridges

Product Brochure – Issue 04/2019



Content

Construction of Large Bridges

5 VARIOKIT system solutions

VBC Balanced Cantilever Equipment

- 6 System advantages and areas of application
- 8 Detailed solutions10 Project examples
 - VII Incromental Launchi

VIL Incremental Launching Facility

- 14 System advantages and areas of application
- 16 Detailed solutions
- 18 Project examples

Issue 04/2019

Publisher

PERI GmbH Formwork Scaffolding Engineering Rudolf-Diesel-Strasse 19 89264 Weissenhorn Germany info@peri.com www.peri.com

PERI Civil Engineering Solutions

- 20 VARIOKIT system solutions and services from one source
- 22 Applications with the VARIOKIT Engineering Construction Kit
- 24 Individual services for customised bridge and tunnel construction

Important Information

All current safety regulations and guidelines applicable in those countries where our products are used must be observed.

The images shown in this brochure feature construction sites in progress. For this reason, safety and anchor details in particular cannot always be considered conclusive or final. These are subject to the risk assessment carried out by the contractor.

In addition, computer graphics are used which are to be understood as system representations. To ensure a better understanding, these and the detailed illustrations shown have been partially reduced to show certain aspects. The safety installations which have possibly not been shown in these detailed descriptions must nevertheless still be available. The systems or items shown might not be available in every country.

Safety instructions and load specifications are to be strictly observed at all times. Separate structural calculations are required for any deviations from the standard design data.

The information contained herein is subject to technical changes in the interests of progress. Errors and typographical mistakes reserved.



VARIOKIT system solutions Cost-effective construction of superstructures

For cost-effective realisation of large bridge structures, special construction methods are used. The most common methods for superstructures include, among other things, the cantilever launching of bridges and the balanced cantilever method. PERI offers system solutions for both. As a reliable partner, PERI also provides complete solutions for the entire bridge construction - from abutments and foundations through to piers and superstructures.

The rentable system solutions based on the VARIOKIT Engineering Construction Kit can be adapted to suit a wide range of geometries. In addition, the compatibility with the PERI UP modular scaffolding system creates safe working platforms and access to all work areas. With practical and innovative products combined with PERI engineering expertise, PERI always provides the best solution for the customer and the project's success. PERI engineers take on project-specific planning along with the static calculations of the complete solutions. All systems and processes are thus optimally coordinated with each other and facilitate on-schedule completion. Thanks to the close cooperation between the general contractors, planners and PERI engineers already in the planning phase, the shape of the bridge superstructure, among other things, can be optimised whilst execution times are accelerated – without any interface losses and sources of error.

VBC Balanced Cantilever Equipment

The rentable balanced cantilever equipment for bridge construction in record time

VIL Incremental Launching Facility

The fast, rentable solution with the best handling and reduced material quantities



VBC system advantages and areas of application



With the high load-bearing balanced cantilever equipment, sections up to 5.75 m long can be concreted. If this has already been taken into account during the bridge planning phase, the large section lengths combined with the rational operation of the balanced cantilever equipment can save valuable construction time and make it possible to achieve a weekly cycle. The PERI VARIOKIT solution for balanced cantilever construction is a combination consisting of load-bearing, specially developed system components for this building method and VARIOKIT core components to complete the supporting structure. Based on the VARIOKIT Engineering Construction Kit, the rentable system components are quickly available. The balanced cantilever equipment can be adapted flexibly to accommodate a wide range of bridge cross-sections and geometries.

PERI not only delivers customised and load-optimised complete solutions comprised of formwork, balanced cantilever equipment and access solutions from a single source, but also saves on construction time through project-specific engineering - without any interface losses and sources of error.





Reducing construction time

thanks to concreting sections up to 5.75 m long, as well as high load-bearing capacity and integrated hydraulics

Cost-effective project solutions

by combining practice-oriented and rentable system components based on the VARIOKIT Engineering Construction Kit and project-specific engineering

Safe access solutions

in all conditions due to compatibility with the PERI UP modular scaffolding kit

VBC detailed solutions





Lower workload Only 2 anchors per A-frame required.



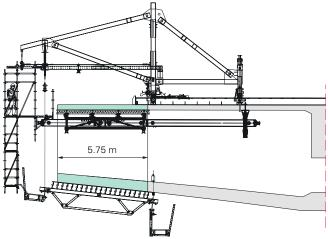
No unintentional movement The equipment is always mechanically secured when being moved forward to the next cycle.



Safe access means

Modular working platforms and access to all work-ing areas due to the compatibility with PERI UP.







Reduction in construction time Sections up to 5.75 m long.



Time-saving Thanks to the fully integrated hydraulics for moving and aligning the formwork, fast and simple to operate.

VBC project examples



Railway Junction Viaduct, Krakow-Plaszow, Poland

Adapted balanced cantilever solution based on the VARIOKIT Engineering Construction Kit

The expansion of Krakow Light Rail KST system required, among other things, crossing the Kraków – Plaszow railway junction. As uninterrupted train services had to be guaranteed for the entire construction period of this 252-m-long crossing, the general contractor decided on using the balanced cantilever method for the extradosed bridge complete with hollow box cross-section.

Thanks to the tailored solution realised by the PERI engineers, the construction team achieved 5.70-m-long concreting sections using 4 VARIOKIT Cantilevered Construction Carriages. Due to the high degree of flexibility and simple alignment of the system, the respective sections could be constructed without any interruptions in 2-week cycles.

The integrated, centrally-controlled mechanism with hydraulic cylinders as well as lifting and moving devices for moving, lowering, lifting of the carriages and formwork ensured easy handling of the balanced cantilevered equipment. The hydraulics also simplified the adjusting and positioning of the formwork from section to section.

After closing the gap in a bridge section, the PERI VBC Balanced Cantilever Carriage could automatically return to its starting position although stay cables were positioned along the structure's axis. As a result, dismantling the equipment was efficient and safe.

PERI Poland took on the project-specific planning along with the static calculations of the complete solutions for the superstructure on the sub-structure as well as for the cantilevered construction. Consequently, all systems and processes were optimally coordinated with each other and facilitated on-schedule completion. Thanks to the close cooperation between the general contractors, planners and PERI engineers in the planning phase, the shape of the reinforcing ribs along the bridge superstructure, among other things, was optimised in order to accelerate execution times.



Kičevo-Podvis Motorway Bridge, Northern Macedonia


VARIOKIT cantilevered construction for a problem-free workflow

The 381-m-long motorway bridge is part of the Pan-European Transport Corridor VIII, an international transport axis between Albania and Bulgaria. In the mountainous south-west region of Northern Macedonia, a total of 14 viaducts were built to realise the first sections of the route. The length of around 10 km required excavating more than 4,000,000 m³ of earth as well as processing 150,000 m³ of concrete and 15,000 t of reinforcement.

PERI engineers developed a project-specific solution for Macedonia's longest cantilever bridge. In spite of the challenging terrain, the tight construction schedule was comfortably maintained. The biggest challenge faced on the four-lane highway section was the viaduct at Kilometer 9, which had to be constructed using the balanced cantilever method. For the bridge piers and superstructure, PERI provided the most cost-effective formwork solution. In particular, the hydraulic solutions for adapting and aligning purposes, along with the independent moving procedure of the formwork carriage, shortened execution times. As a result, the construction team realised a regular 7-day concreting cycle.

Four VBC Balanced Cantilever Carriages from the VARIOKIT Engineering Construction Kit supported the building of the radially arranged bridge superstructure with a span of 165 m. Thanks to these carriages, it was possible to ensure that the separately executed 12.55-m and 11.55-m-wide carriageway slabs were completed within the tight project schedule. The superstructure height varied between 9.00 m at the piers and up to 4.00 m in the centre of the bridge. The concreting cycles also varied in length from 3.30 m through to 5.00 m. In addition to the constantly changing superstructure cross-sections, the PERI solution also took into account the constant longitudinal inclination of 2.8%, as well as the variable transverse inclinations of 1.5% to 6.0%.

VBC project examples



Harpe Bru Bridge, Sør-Fron, Norway

VARIOKIT balanced cantilever solution optimised construction progress

The 320-m-long cable-stayed bridge over the Gudbrandsdalen Lågen in the Oppland province is part of the European Route E6 expansion project. For the bridge superstructure, PERI civil engineering technology experts developed a balanced cantilevered solution based on the VARIOKIT system. The extradosed construction method, with the tendons positioned outside of the bridge cross-section, was used for the first time in Norway and allowed a low overall height of the superstructure and pylons. The span between the two pylons is 100 m while two additional piers along with the abutments are positioned on the land.

The PERI solution for forming the 19.60-m-wide superstructure consisted of 4 VARIOKIT Balanced Cantilever Carriages, which were used to realise 5.55-m-long sections in each case. In the process, the system was flexibly adapted to suit the geometric cross-sectional changes and the varying, in part, very high loads with constantly load conditions. In particular, the planning took into account the cable arrangement of the segment suspensions in order to prevent collisions with the balanced cantilever equipment. In addition, 1.30-m-high transverse ribs were realised together with the bottom slab and side walls of the hollow box girders. The carriageway slab was subsequently concreted in a second casting segment.

VARIOKIT minimised the required workload for each bridge section. For example, the convenient moving procedure by means of the integrated hydraulics along with fully hydraulically-operable aligning and adjusting led to optimised cycle times. Furthermore, the detailed implementation plans and technical documentation ensured onsite formworking operations could be easily and efficiently carried out. The high proportion of system components from the VARIOKIT Engineering Construction Kit, as well as the high availability of materials in the PERI rental park, ensured a high level of cost-effectiveness.



Chachenka Bridge, Moscow, Russia

VARIOKIT cantilevered construction in 10-day cycles

The motorway bridge over the Chachenka River is an integral part of the 18.5-km-long road construction project that connects the Moscow MKAD motorway ring with the M1 Highway, as well as bypassing the town of Odintsovo which is situated to the west of the the Russian capital. Known simply as the "Belarus", the M1 between Moscow and Minsk in Belarus is one of the most important road connections in Russia. The bridge structure is 550 m long and consists of two parallel superstructures with double-cell hollow box cross-sections, each 22.25 m wide and 4.00 m high. The individual span widths of the six bridge sections range from 57 m to

110 m, realised using the balanced cantilever method. A total of 10 sets of VARIOKIT Balanced Cantilever Equipment were used simultaneously in order to symmetrically realise - starting from the piers – each of the 12 sections with cycle lengths between 3.40 m and 4.10 m until the gap was closed in regular 10-day cycles.

PERI Russia delivered the cantilevered construction carriage and formwork from a single source, optimally adapted to match the project requirements. In addition, the use of rentable VARIOKIT system components was extremely cost-effective. The integrated, centrally-controlled mechanism with hydraulic cylinders, as well as lifting and moving devices for moving, lowering, lifting of the carriages and formwork, ensured easy handling of the balanced cantilevered equipment. Shuttering and striking along with moving from cycle to cycle was carried out with only a team of six. Through compatibility with the PERI UP modular scaffold, front-mounted working platforms and access means were also part of the comprehensive PERI project solution.

VIL system advantages and areas of application



External, internal and slab formwork for bridges can be systematically and cost-effectively realised with the VARIOKIT VIL Incremental Launching System. Based on the VARIOKIT Engineering Construction Kit, rentable project solutions can be created in order to accelerate and rationalise work operations.

At the heart of the formwork solution is the Wall Support in combination with the Roller Drophead and Cross Swivel Head. Thanks to innovative system components, savings are made not only regarding materials but also valuable working time. Due to the possibility of fast striking, reduced material transport in the construction process, the simple moving procedure of the slab formwork, as well as the fact that no scaffolding tube bracing is needed, the quantity of formwork materials required on the construction site is significantly reduced - while the work processes are simultaneously greatly accelerated.

By reducing the number of special components, a rentable system solution of almost 100 % has been created. The components are quickly available which means no pre-investment is necessary – also for radii and lateral inclinations with a high proportion of rental parts.

The accelerated and simplified workflows make VIL a profitable solution for a particularly high level of performance and effectiveness in bridge construction.

Accelerated working operations Fast striking and a clever shuttering method

Easy handling with reduced manual material transport in the construction process

Reduction in the number of lost components through a well-thought-out anchoring procedure





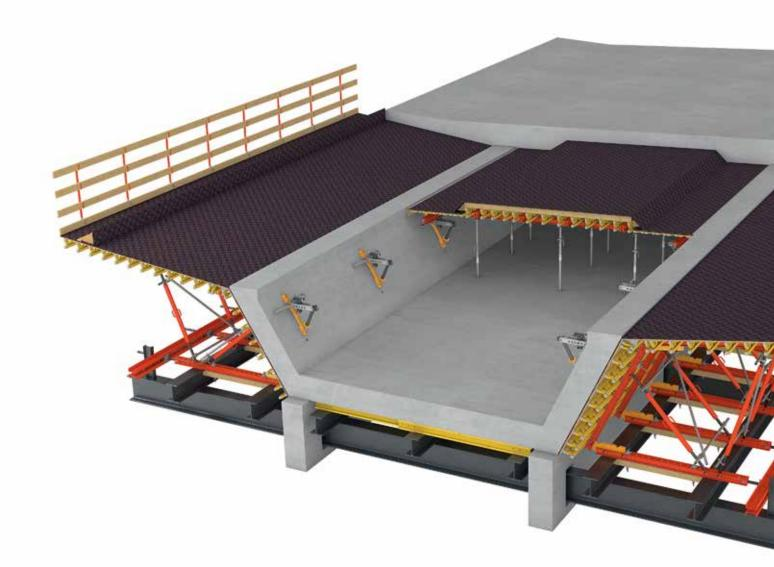
Wall Support

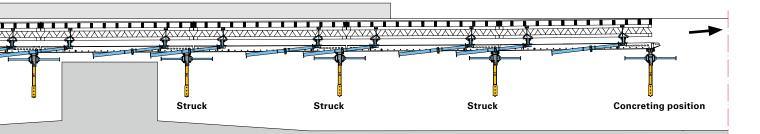
Roller Drophead



Cross Swivel Head


VIL detailed solutions





Clever shuttering method

Quickly returned to the concreting position thanks to the ramp technique for travelling. Rollers integrated in the Roller Drophead, in combination with the Wall Support, facilitate easy and simple moving of the slab formwork.





Few lost components The clamping holes of the wall formwork can be used for anchoring the Wall Supports. The wellthought-out anchoring procedure reduces costs.

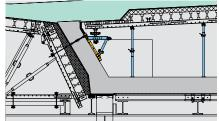


Fast assembly Time-consuming scaffold tube bracing is no longer required.



External formwork


The flexible VARIOKIT formwork units can be individually adapted to suit the supporting construction and bridge geometry.



Minimum material requirements Transfer of concreting loads through the Wall Support; inclined props in the edge areas can be dispensed with.



Fast striking Due to the quick striking mechanism of the Roller Drophead, also in confined spaces – one hammer blow is sufficient.



Reduced manual material transport Horizontal folding of the props by 90° due to the new Cross Swivel Head. Props do not have any load-bearing role when passing over span boxes and cross beams, and therefore do not have to be dismantled and transported by hand.

VIL project examples



Overpass WA 458 over the A1 Motorway, Gliwice, Poland

Well-thought-out solution facilitated compliance with the planned construction time schedule and budget

PERI designed and delivered a flexible formwork solution that could be used for a number of different bridge geometries to realise the 396-m-long incrementally launched bridge construction.

The PERI solution made it easier to move the formwork whilst accommodating the variable bridge geometries. The project-specific solution guaranteed reliable execution and ensured that the planned construction schedule and budget were complied with throughout. The delivery of pre-assembled units also saved valuable assembly time on the jobsite.

By combining with PERI UP Flex Stairs, safe access solutions could be realised. The lightweight aluminium flights of stairs can be easily and quickly assembled.




S7 Motorway, Section 1 Lubień – Rabka-Zdrój, Poland

Extensive range of services and products ensured the success of the project

The motorway bridge has a total length of 1658 m and was constructed using 39 sections, each 30 to 50 m in length, with the incremental launching method.

Training to ensure the safe use of the systems and solutions that make it easier to move the formwork facilitated compliance with the very tight construction schedule. PERI's logistical expertise and just-in-time deliveries from the PERI rental park ensured that the required quantities of formwork and scaffolding materials were always available on the construction site at the right time. In addition, PERI UP Flex access means and working platforms provided safe work operations in all weather conditions.

VARIOKIT system solutions and services from one source

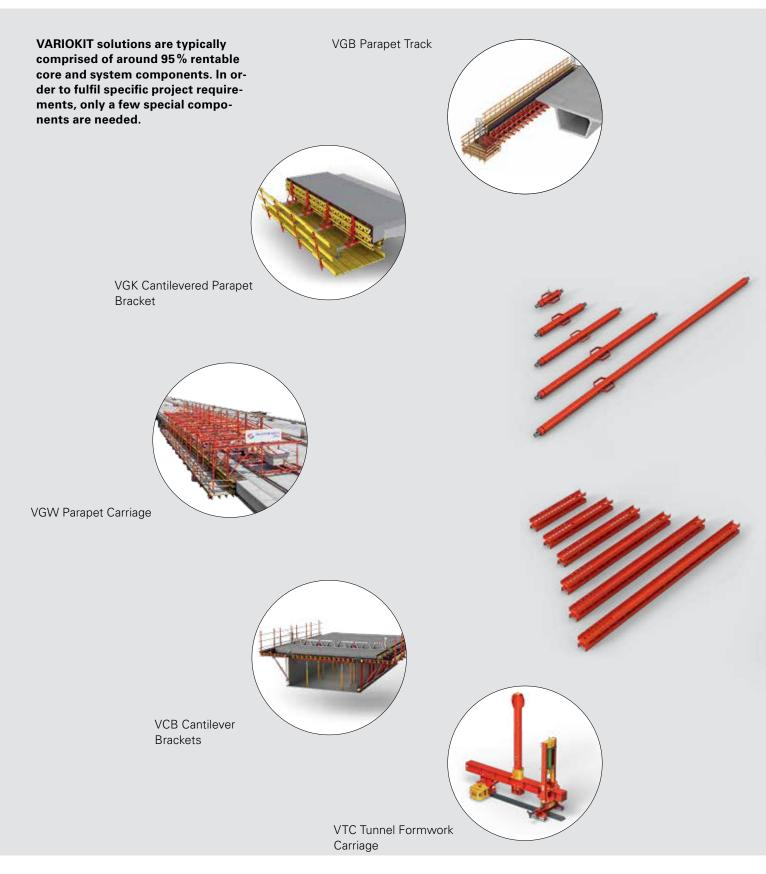


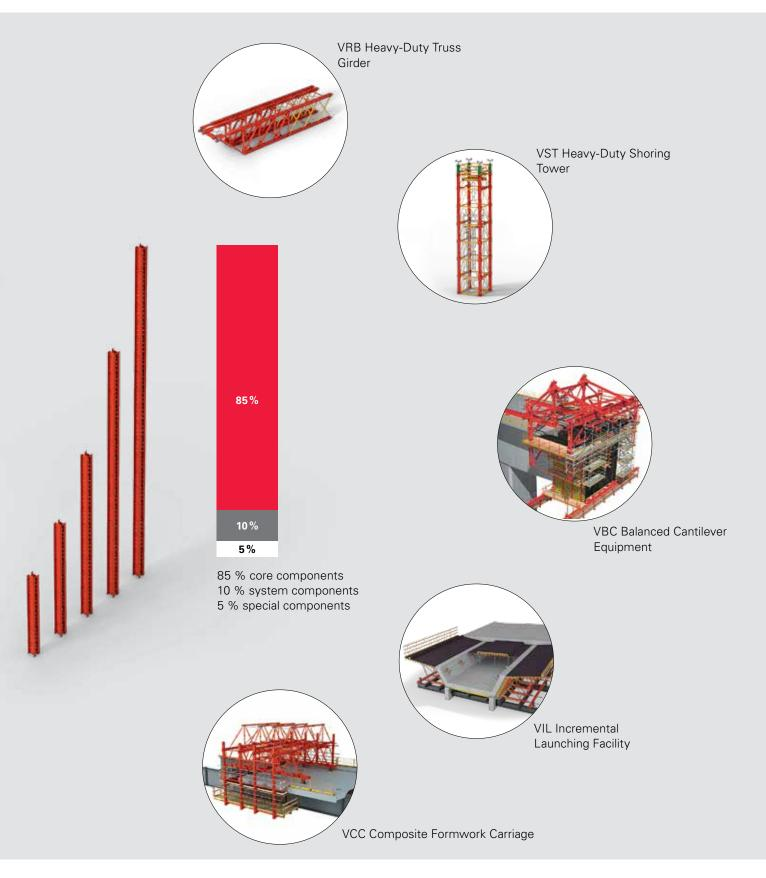


Every bridge and tunnel construction requires project-related planning. With its extensive know-how and expertise, PERI provides not only the required materials but also the complete planning services from a single source.

PERI solutions take into account building and assembly processes along with the maximum functionality for the construction work. With well-engineered technical planning, PERI provides cost-efficient solutions that are optimised on a project-specific basis and are precisely tailored to meet the requirements of the jobsite. Technical project solutions with VARIOKIT and services from one source accelerate the work process enormously.

Applications with the VARIOKIT Engineering Construction Kit






Individual services for customised bridge and tunnel constructions

In addition to the required materials, PERI also provides a comprehensive range of expertise, as well as the complete planning services from a single source. PERI solutions take into account building and assembly processes along with the maximum functionality for the construction work. For the planning, PERI pays great attention to maximising the utilisation of the rentable core and system components in order to provide customers with particularly cost-effective solutions.

Around 1,300 PERI engineers worldwide plan and design formwork and scaffolding solutions for cost-effective executions. All PERI Engineering planning services are aimed at ensuring that PERI formwork and scaffolding systems in construction operations are always used in line with time, cost and quality standards. The basis for this is the execution plan records which are based either on 2D-views and sections or realistically visualised 3D building models. As a result, technical solutions are developed with customers that optimise the use of materials and the construction process itself.

These planning-related services from PERI Engineering are supplemented by verifiable, static calculations as proof of stability for formwork and scaffolding operations, as well as by project-specific installation and assembly plans for the professional implementation of special applications. Construction site personnel can use the plans to assemble the individual PERI components correctly and prepare them for use.





A consistent CAD planning process is realised by bundling the formwork and scaffolding planning.



As implementation plans are coordinated, it becomes much easier and quicker to organise subsequent plan changes and put them into practice.



PERI supervisors also explain plans and parts lists along with providing information on the maintenance, cleaning and storage of PERI materials. If required, they will provide the construction team with comprehensive on-site support to ensure efficient use of PERI system equipment from the very start.



In order to minimise on-site assembly times and maintain tight construction schedules, PERI also provides – if required – pre-assembled units to the construction site. VARIOKIT is extremely cost-effective, especially with short utilisation times, thanks to the rentable components and assembly advantages.



When it comes to BIM, PERI has been one of the leading companies in the industry for many years now and can already show a number international project references that have been successfully developed with customers using BIM principles.

Through the additional integration of the time and cost factors, the 3-dimensional visualisation of the planning gradually turns into a 4D or 5D model. Additional process data relating to formwork and scaffolding technology, such as required plan changes, automated collision checks, safety checklists and QR codes for object navigation, are documented and tracked in a mobile building information management system. All relevant data is available on the construction site via tablet solutions for day-to-day operations.

PERI International



North America

- CA Canada PERI Formwork Systems, Inc. www.peri.ca
- MX Mexico PERI Cimbras y Andamios, S.A. de C.V. www.peri.com.mx
- PA Panama PERI Panama Inc. www.peri.com.pa
- US USA PERI Formwork Systems, Inc. www.peri-usa.com

South America

- AR Argentina PERI S.A. www.peri.com.ar
- BR Brazil PERI Formas e Escoramentos Ltda. www.peribrasil.com.br
- CL Chile PERI Chile Ltda. www.peri.cl
- CO Colombia PERI S.A.S. www.peri.com.co
- PE Peru PERI Peruana S.A.C. www.peri.com.pe

Africa

- AO Angola Pericofragens, Lda. www.peri.pt
- DZ Algeria S.A.R.L. PERI www.peri.dz
- EG Egypt Egypt Branch Office www.peri.com.eg
- MA Morocco PERI S.A. www.peri.ma
- MZ Mozambique PERI (Pty.) Ltd. www.peri.co.mz
- NA Namibia PERI (Pty.) Ltd. www.peri.na
- NG Nigeria PERI Nigeria Ltd. www.peri.ng
- TN Tunisia PERI S.A.U. www.peri.es
- TZ Tanzania PERI Formwork and Scaffolding Ltd www.peri.co.tz
- ZA South Africa PERI Formwork Scaffolding (Pty) Ltd www.peri.co.za

Asia

IL.

- AE United Arab Emirates PERI (L.L.C.) www.peri.ae
- AZ Azerbaijan PERI Repesentative Office www.peri.com.tr
- HK Hong Kong PERI (Hong Kong) Limited www.perihk.comID Indonesia
 - PT Beton Perkasa Wijaksana www.betonperkasa.com Israel
 - PERI F.E. Ltd. www.peri.co.il
- IN India PERI (India) Pvt Ltd www.peri.in
- IR Iran PERI Pars. Ltd. www.peri.ir
- JO Jordan PERI GmbH – Jordan www.peri.com
- JP Japan PERI Japan K.K. www.peri.co.jp
- KR Korea d PERI (Korea) Ltd. www.perikorea.com
 - KW Kuwait PERI Kuwait W.L.L. www.peri.com.kw

- KZ Kazakhstan TOO PERI Kazakhstan www.peri.kz
- LB Lebanon PERI Lebanon Sarl lebanon@peri.de
- MY Malaysia PERI Formwork Malaysia Sdn. Bhd. www.perimalaysia.com
- OM Oman PERI (L.L.C.) www.peri.ae
- PH Philippines PERI-Asia Philippines, INC. www.peri.com.ph
- QA Qatar PERI Qatar LLC www.peri.qa
- SA Saudi Arabia PERI Saudi Arabia Ltd. www.peri.com.sa
- SG Singapore PERI Asia Pte Ltd www.periasia.com
- TH Thailand Peri (Thailand) Co., Ltd. www.peri.co.th
- TR Turkey PERI Kalıp ve İskeleleri www.peri.com.tr
- VN Vietnam PERI ASIA PTE LTD www.peri.com.vn



Oceania

AU Australia PERI Australia Pty. Ltd. www.periaus.com.au

Europe

- AL Albania PERI Kalıp ve İskeleleri www.peri.com.tr
- AT Austria PERI Ges.mbH www.peri.at
- BA Bosnia and Herzegovina PERI oplate i skele d.o.o www.peri.com.hr
- BE Belgium PERI N.V. www.peri.be
- BG Bulgaria PERI Bulgaria EOOD www.peri.bg
- BY Belorussia IOOO PERI www.peri.by
- CH Switzerland PERI AG www.peri.ch
- CZ Czech Republic PERI spol. s r.o. www.peri.cz
- DE Germany PERI GmbH www.peri.de

- DK Denmark PERI Danmark A/S www.peri.dk
- EE Estonia PERI AS www.peri.ee
- ES Spain PERI S.A.U. www.peri.es
- FI Finland PERI Suomi Ltd. Oy www.perisuomi.fi
- FR France PERI S.A.S. www.peri.fr
- GB United Kingdom PERI Ltd. www.peri.ltd.uk
- **GR** Greece PERI Hellas Ltd. www.perihellas.gr
- HR Croatia PERI oplate i skele d.o.o. www.peri.com.hr
- HU Hungary PERI Kft. www.peri.hu
- IR Ireland Siteserv Access & Formwork www.siteservaccess.ie
- IS Iceland Armar ehf. www.armar.is

- IT Italy PERI S.r.I. www.peri.it
- LT Lithuania PERI UAB www.peri.lt
- LU Luxembourg N.V. PERI S.A. www.peri.lu
- LV Latvia PERI SIA www.peri-latvija.lv
- NL Netherlands PERI b.v. www.peri.nl
- NO Norway PERI Norge AS www.peri.no
- PL Poland PERI Polska Sp. z o.o. www.peri.com.pl
- PT Portugal Pericofragens Lda. www.peri.pt
- RO Romania PERI România SRL www.peri.ro
- RS Serbia PERI oplate d.o.o. www.peri.rs
- RU Russia OOO PERI www.peri.ru

- SE Sweden PERI Sverige AB www.peri.se
- SI Slovania PERI oplate i skele d.o.o www.peri.com.hr
- SK Slovakia PERI spol. s. r.o. www.peri.sk
- UA Ukraine TOW PERI www.peri.ua

The optimal System for every Project and every Requirement



Wall Formwork



Column Formwork



Slab Formwork



Climbing Systems



Bridge Formwork



Tunnel Formwork



Shoring Systems



Construction Scaffold



Facade Scaffold

Safety Systems



Industrial Scaffold

System-Independent

Accessories





Services



Protection Scaffold

PERI GmbH Formwork Scaffolding Engineering Rudolf-Diesel-Strasse 19 89264 Weissenhorn Germany Tel. +49 (0)7309.950-0 Fax +49 (0)7309.951-0 info@peri.com www.peri.com

in f y 🗩 🖸